EQUITY FIRST

Building Toward a Better Future and Revitalizing Learning

Illinois 60 by 25 Network

Newcomers Orientation

Edith Njuguna, Illinois 60 by 25 Network

Sam Nelson, Illinois Student Assistance Commission



The Illinois P-20 Council has set a goal to ensure that **60% of all** Illinois adults have a high-quality college degree or postsecondary credential by 2025. *Right now, Illinois is at 55.2%*

Network Organizers









Our Network Goal

To support communities to increase meaningful and equitable postsecondary attainment.

Leadership Communities

Aurora Regional Pathways to Prosperity

Black Hawk Region Pathways

Boone County

East Side Aligned

Enlace Chicago

Evanston

Lake County

Making Opportunities Real for Everyone (MORE) in the

Mississippi and Rock River Region

McLean County

NCI/Starved Rock Region

Northwest Educational Council for Student Success (NECSS)

OAI/Rich Township District 227

Peoria Pathways to Prosperity

Rockford

Sangamon County Continuum of Learning

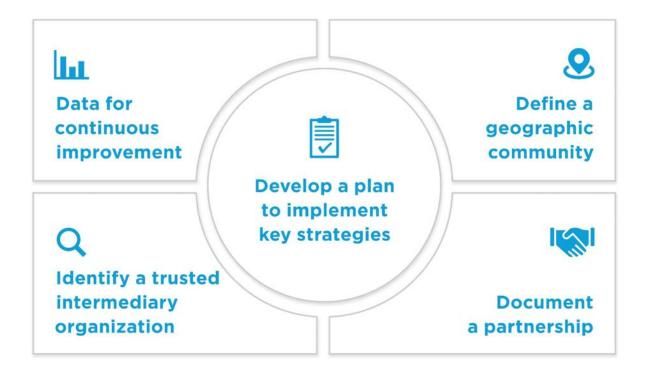
Thrive Chicago

Vandalia ONE

Vermilion County



Leadership Community Expectations



Who's at the table?

Documented partnership must include:

- Employers
- Workforce boards
- Education
- Municipal leadership
- Community-based organizations

Leadership Community Supports

- Manage peer-to-peer learning and action network
- Provide technical assistance on collective impact and strategies to reach postsecondary attainment
- Gather and curate critical data
- Serve as a conduit for financial support to communities (mini-grants)

Cradle to Career Dashboard

18.0%

10.4%

6.0%

2009

100%

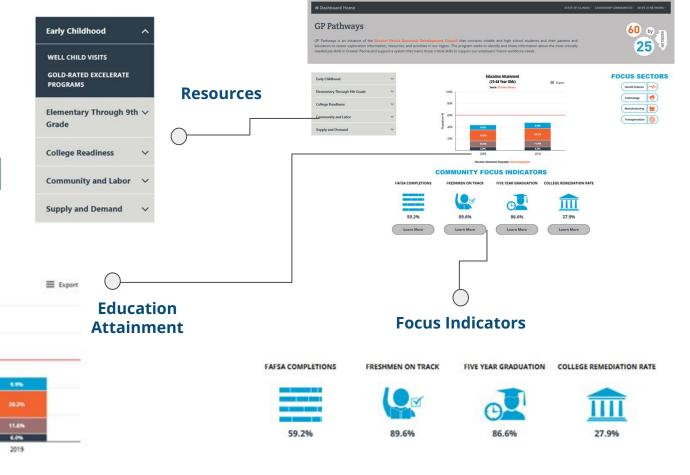
80%

40%

20%

Education Attainment (25-64 Year Olds)

Source: 175 Century Burnay



Scale of the Network



Public high school students in Leadership Communities statewide



of public high school students statewide



167,815

Public high school students in Leadership Communities outside Chicago



34%

of all high school students outside of Chicago

Guiding Team

Stephanie Bernoteit, Illinois Board of Higher Education

Mara Botman, Circle of Service Foundation

Amy Jo Clemens, Center for P-20 Engagement at NIU

Chibuzo Ezeigbo, The Joyce Foundation

Jason Helfer, Illinois State Board of Education

Darryl Hogue, Riverbend School District

Jennifer Irvin, BJC Healthcare

Lisa Jones, Department of Commerce & Economic Opportunity

Sharon Kherat, Peoria Public Schools

Kim Korando, Illinois Student Assistance Commission

Pranav Kothari, Revolution Impact

Jason Leahy, Illinois Principals Association

Laz Lopez, District 214 & Illinois Community College Board

Alan Mather, Golden Apple Foundation

Travis McGuire, Hinckley-Big Rock CUSD #429

Charlie Moore, McLean County Chamber of Commerce

Margi Schiemann, Illinois Workforce Innovation Board &

Nicor Gas

Audrey Soglin, Illinois Education Association

Susan Stanton, ACT Now

Sydney Stigge-Kaufman, East Side Aligned

Whitney Thompson, Illinois Community College Board

Vince Walsh-Rock, Illinois School Counselor Association

Advancing Equity: Student Advisory Council

Goal: To better understand the experiences of young people in the systems Network Organizers are trying to improve

Members participate in up to 3 meetings per year & annual conference

Planning for Life After High School: Tips from the SAC























Network Impact

Leadership Communities Drive Policy Implementation

Public Act 99-0674 (HB 5729)

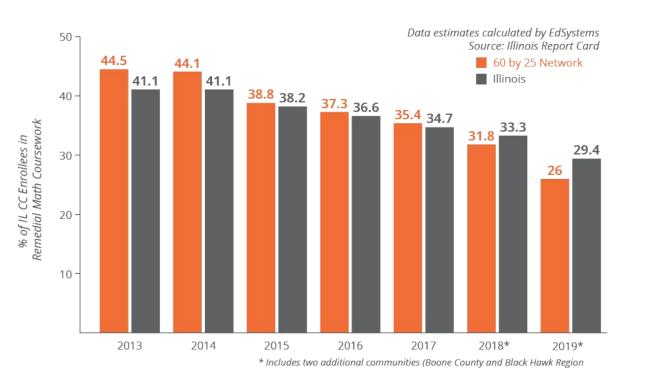
Signed by Governor in 2016

Four Components:

- Postsecondary and Career Expectations (PaCE)
- College & Career Pathway Endorsements (CCPE)
- Pilot of Competency-Based High School Graduation Requirements
- Scaling of 12th Grade Transitional Courses



pwract.org

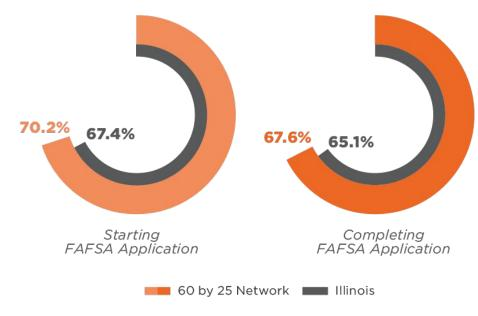


Celebrating Student Success

Illinois Community
Colleges remedial math
enrollment fell at both
the Network
(-18.5% pts.) and State
(-11.7% pts.) levels
between the classes of
2013 and 2019

Celebrating Student Success

Relative to the entire state, the Network had higher rates of 2019 12th grade students starting a FAFSA application (70.2% versus 67.4%) and completing an application (67.6% versus 65.1%)



Note: ISAC uses prior year ACT test takers as its approximate denominator Source: ISBE Illinois Report Card Public Data Set, 2015-2019, ISAC FAFSA Data File, 2018-2019 cycle





July 2020

www.60by25.org

Illinois 60 by 25 Network Impact Report

Why participate in the Network?

- Supportive structure for collaboration across education, workforce, & community partners
- Be on the cutting edge of education and workforce policy implementation
- Help inform State policy through innovative local practice
- Potential to receive funding for local efforts



Thank You





